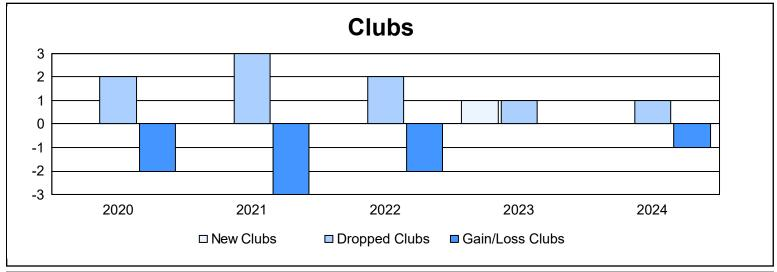
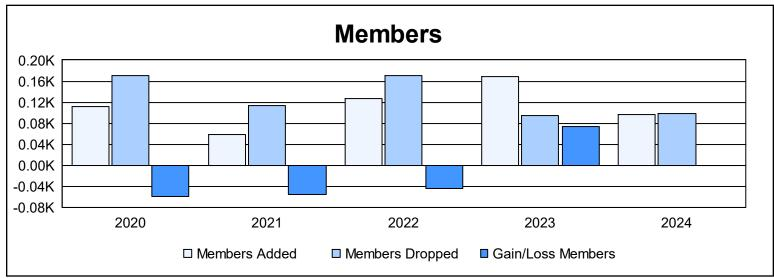
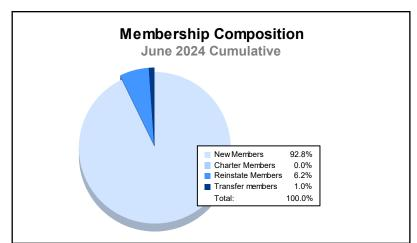
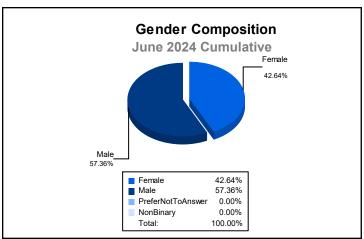
District 39 W As of June 2024 Cumulative

Year	New Clubs	Dropped Clubs	Gain/ Loss Clubs	New Members	Charter Members	Reinstate Members	Transfer Members	Total Member Added	Total Members Dropped	Gain/ Loss Members
2019-2020	0	2	-2	78	8	13	12	111	170	-59
2020-2021	0	3	-3	38	1	11	8	58	113	-55
2021-2022	0	2	-2	123	0	3	1	127	171	-44
2022-2023	1	1	0	119	38	2	10	169	95	74
2023-2024	0	1	-1	90	0	6	1	97	98	-1
Average	0	2	-2	90	9	7	6	112	129	-17









MBR0065 Page 2 of 2 8/14/2024 5:24:38PM